

Operation weight:
2,875 kgPow
29.4

Power: 29.4 kW (40 HP)

Queycor

Shovel capacity: 0.34 - 0.5 m³



SUPER



SUPER

35

construction sites.

COMPACT AND AGILE WITH IMPRESSIVE INNER VALUES.

weycor wheel loaders are more than the sum of their parts. They reflect true passion, a fascination with technology and 'Made in Germany' quality.

for horticulture, landscape gardening and agriculture applications, or on small

The 'small' AR 35 Super has all the inner values that people appreciate in weycor wheel loaders: stability, long lifespan and impressive performance data.

Reflecting ATLAS Weyhausen's philosophy of always focusing on the optimum solution, the AR 35 Super has technical highlights that are generally exclusive to different cabin design options.



WEYCOR: POWERFUL, PRECISE, RELIABLE.



• LATEST KINEMATICS TECHNOLOGY

The proven and tested weycor kinematics with its exceptional tear-out force and excellent lifting heights.The tapered loading rocker makes sure you can always keep an eye on the attachment.



QWEUC

• EASY MAINTENANCE

Low-maintenance and quick, easy servicing is achieved by central, consolidated, easy-to-reach service points.



HYDRAULIC QUICK-CHANGE ATTACHMENT

By allowing you to change the wheel loader's attachments in a few seconds, it turns the vehicle into an all-rounder.



• ARTICULATED PENDULUM JOINT

Provides for excellent maneuverability and crosscountry mobility. Even on challenging terrain, the low center of gravity ensures exceptional stability.



SEPARATE INCHING PEDAL

Less wear & tear and fuel consumption: In contrast to the conventional combined brake/inching pedal, with the separate inching pedal, the risk of inadvertently activating the main brake while you drive is eliminated.

• LOW CENTER OF GRAVITY

Thanks to their low center of gravity, weycor wheel loaders are secured against tipping, even under extreme circumstances.

OPTIONAL CABIN VERSION

In addition to the excellent circumferential visibility in the wheel loader, its clearly arranged controls and its ergonomic design.

POWERFUL DRIVE UNIT

weycor wheel loaders are equipped with state-of-the-art engines which combine high power reserves for challenging operations with up-to-date low emission values.



c |- 7

PERKINS ENGINE 403D-15T INDUSTRIAL

The 400 Series engine family continues to set standards in the compact engine range. Developed alongside customers to fulfil their needs in the construction, materials handling and agricultural/turf markets. Built to the most demanding standards, the 400D engines meet all the requirements of the offhighway emissions legislation for TIER 4. The noise levels have been kept to a minimum, product design and process improvements enhance both engine reliability and durability.



TECHNICAL DATA

ENGINE

Make	Perkins Diesel engine 403D-15T
Туре	U U
Power***	
	HP) at 2,800 min-1
Max. torque	112 Nm
	at 1,800 min ⁻¹
Stroke	1,496 cm ³
Cylinders	3 in line

ELECTRICAL SYSTEM

Operating voltage	12 V
Battery	12 V / 66 Ah
Alternator	14 V / 65 A
Starter	12 V / 2.0 kW

DRIVE

- Output-regulated hydrostatic drive with pressure cut off and closed circuit acting on all 4 wheels
- Speed with standard tires: Operating speed range 0-6.5 km/h Road speed range 0-20 km/h
- 1st and 2nd hydraulic gear can be engaged under load, forward/backward travel also
- Forward/backward travel, speed ranges and off-position operational via weycor joystick
- Drive operated by accelerator and separate inching pedal for best distribution of the hydraulic power for thrust and lifting forces

BRAKES

Standard brake: Drum brake on front axle via cardan acting on all 4 wheels. Supplementary brake functions via inching pedal and hydrostatic drive acting on all 4 wheels. Parking brake: Drum brake via funicular link

acting on all 4 wheels with engine switch off.

AXLES

Rigid axles with planetary reduction gears in wheel hubs. 45%-differential lock in front axle.

STEERING

- Fully hydraulic center pivot steering
- Front and rear wheels follow the same track
- Steering angle of 40° to each side,
- ±12° angular movement at rear of vehicle • Operating pressure of steering hydraulics 145 bar
- Emergency steering function

TIRES

Standard: 10.0/75-15.3 MPT -Multi-purpose tires for sand and gravel surface, woodland, roads and paths

Special tires: 11.5/80-15.3 MPT -Multi-purpose tires for sand and gravel surface, woodland, roads and paths

12-16.5 MT – Construction machine tires for soft surfaces, asphalting, roads, gardening and landscaping

31x15.5 15E – Multi-purpose tires for earth moving machines, particularly surface friendly 15.5/55 R18 – Multi-purpose tires for earth moving machines, particularly surface friendly, gardening and landscaping

More special tires upon request

HYDRAULIC SYSTEM

- Gear pump for loading and steering hydraulics
- Priority valve favoring steering hydraulics • 3rd steering section for loading hydraulics
- mechanically controlled by weycor joystick, including float position
- Operating pressure 230 bar, Delivery of pump 39 l/min

LOADING EQUIPMENT

- Powerful and solid Z-kinematics with high tear out force
- Hydraulic quick change device
- Activation of all functions by weycor joystick
- Automatic mid position of joystick
- Parallel movement while using pallet forks
- Automatic shovel return to excavation position Locking device acc. to German StVZO for road travel
- Lifting 4.0 s Lowering 3.5 s Tipping 1.0 s

FUEL/OIL CAPACITIES

Diesel	58 Liter
Hydraulic oil	28 Liter
Engine oil	3 Liter
Front axle	4 Liter
Rear axle	3.5 Liter
Gear oil	0.65 Liter
Cooling liquid	6 Liter

STANDARD EOUIPMENT

INCLUSIVE

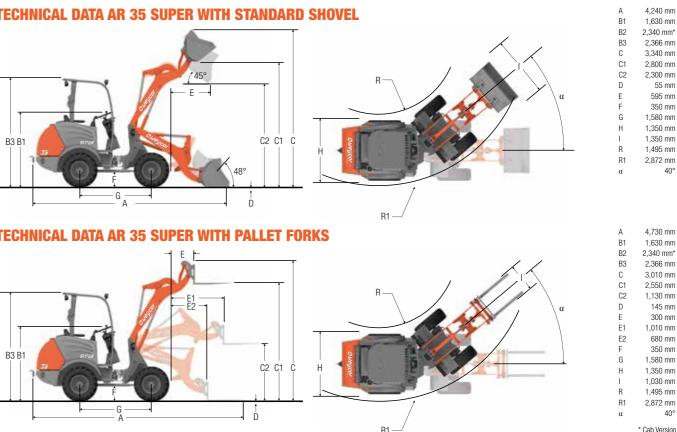
- weycor canopy cabin with roll-bar protection
- Activation of all functions by weycor joystick
- Control lights for speed range, forward/backward travel
- · Lights acc. to German StVZO for road travel
- Individually adjustable driver's seat
- · Control lights for engine oil pressure, overheating, hydraulic oil temperature, battery power, parking brake, air filter
- · Central dashboard with indicators for preheating, fuel, working hour meter

OPTIONS

TECHNICAL OPTIONS

- 4th section front or rear
- Main battery switch
- Special paintings and oils
- Cyclone dust separator
- Trailer coupling
- Sound absorbing ROPS cab
- · Rear driving mirrors, foldable
- · Front windscreen ventilation, variable output · Windscreen wipe and wash unit in front and rear
- · Sun visor, ceiling lamp, stow facility
- · Heat protection glazing with largetinted screens
- · Left hinged adjustable window, right window to open can be fastened
- Hot water heating with heat exchange and 3-stage-fan
- Anti-theft-device with code stick
- Radio
- Warning beacon

More options upon request



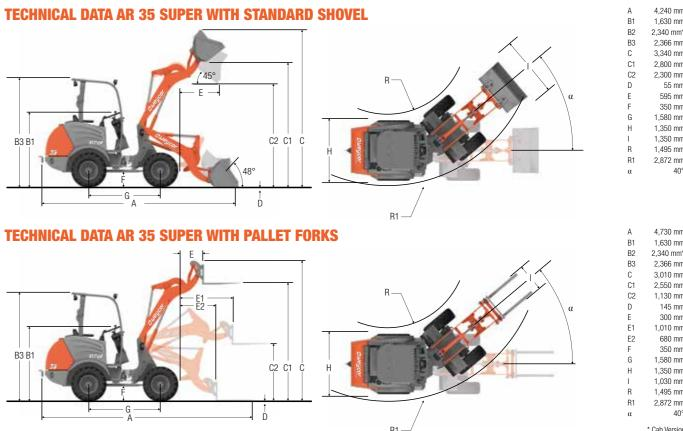
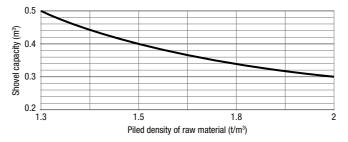



DIAGRAM FOR SHOVEL SELECTION



SPECIFIC GRAVITY FOR MATERIAL HANDLING WEIGHT (t/m³)

Construction	Industry
concrete1.9	ember0.7
soil (dry)1.5	brown coal briquette0.8
soil (watery)2.0	ferrous product7.8
rock (fill)2.4	iron ore2.3
granite1.8	cullet1.9
limestone1.6	gas coke0.4
gravel (dry)1.9	timber0.8
gravel (watery)2.1	mineral coal1.2
loam1.7	paper0.9
plaster2.2	slag1.0
sand (dry)1.9	slag concrete2.7
sand (watery)2.1	
sandstone2.4	Landscaping, Agriculture
shale2.2	agricultural crop 0.7
sediment2.1	grain 0.6
crushed stone1.5	hay0.3
de-icing salt1.3	potash1.1
clay1.6	compost1.0
cement1.7	flour0.5
clinker (stacked)1.8	clay (watery) 2.3



OPERATING DATA

Shovel capacity acc. to SAE Track width	0.34 m³ 1,070 mm
Turning radius (outer shovel edge)	3,242 mm
Tear out force	2,430 daN
Torque	2,300 daN
Tipping load, straight	1,911 kg
Tipping load, articulated	1,700 kg
Lifting capacity at ground level	2,100 daN
Service weight	2,875 kg
Differing data for use of pallet forks (500 mm distance to center of gravity)*	
Static tipping load, articulated	1,422 kg
Static tipping load, articulated Lifting capacity	1,422 kg 1,600 daN
Lifting capacity	1,600 daN
Lifting capacity Payload 80% even surface**	1,600 daN 1,138 kg
Lifting capacity Payload 80% even surface** Payload 60% uneven surface***	1,600 daN 1,138 kg
Lifting capacity Payload 80% even surface** Payload 60% uneven surface*** Sound level Agrar- / Cabin-version	1,600 daN 1,138 kg 853 kg
Lifting capacity Payload 80% even surface** Payload 60% uneven surface*** Sound level Agrar- / Cabin-version Average acoustic power-level L _w A ⁽¹⁾	1,600 daN 1,138 kg 853 kg 100.1 dB(A)

** According to ISO 8313 and EN 474-3. *** According to ISO 14396,
EU RL97/68/EC. (1) According to 2000/14/EG & appendixes.
(2) According to 2000/14/EG & appendixes. (3) According to ISO 6396.
(4) According to ISO 8041.

PRODUCT RANGE

	Model range	e S	L	XL	XXL
	-	AR 30	AR 60	AR 80 ^e	AR 105 ⁸
Operation weight	h	2,150 kg	4,300 kg / 4,650 kg	6,220 kg	9,450 kg
Power		24.6 kW (33.5 HP)	36.5 kW (50.0 HP)	70.0 kW (95.0 HP)	105.0 kW (143.0 HP)
Shovel capacity	00	0.32 - 0.45 m ³	0.65 - 1.00 m ³	1.10 - 1.30 m ³	1.60 - 2.00 m ³
		AR 35	AR 65 ⁸	AR 85 ^e	AR 200 ^e
Operation weight		2,500 kg	5,150 kg	7,000 kg	12,400 kg
Power		24.6 kW (33.5 HP)	54.0 kW (73.0 HP)	80.0 kW (109.0 HP)	115.0 kW (156.0 HP)
Shovel capacity	D COFO	0.34 - 0.45 m ³	0.80 - 1.05 m ³	1.30 - 1.50 m ³	2.10 - 2.50 m ³
Operation weight Power Shovel capacity		AR 35 Super 2,875 kg 29.4 kW (40.0 HP) 0.34 - 0.50 m ³	AR 75 ° 5,760 kg 54.0 kW (73.0 HP) 1.00 - 1.25 m ³	AR 95 ⁹ 7,900 kg 85.0 kW (115.5 HP) 1.40 - 2.00 m ³	AR 250 [®] 13,800 kg 160.0 kW (218.0 HP) 2.40 - 3.00 m ³
		AR 40	AR 75 ⁸ S	AR 95 ⁰ Super	
Operation weight		3,500 kg	6,280 kg	8,200 kg	
Power	1610	29.4 kW (40.0 HP)	54.0 kW (73.0 HP)	95.0 kW (129.0 HP)	
Shovel capacity		0.50 - 0.60 m ³	0.80 m ³	1.40 - 2.00 m ³	
			AR 75 ⁸ T		
Operation weight			6,000 kg		
Power			54.0 kW (73.0 HP)		
Shovel capacity			1.00 m ³		

Compliance with the new statutory limits for exhaust emissions is one thing. Deriving tangible benefits for our customers is another. We are proud to have incorporated both in the development of the new generation of wheel loaders.

Higher power - lower consumption plus a series of other innovative features that make a genuinely positive difference in a construction site environment. All the features inside are now represented on the outside by a small 'e' and the new product name 'weycor'.

weycor is an ATLAS WEYHAUSEN GMBH brand.

